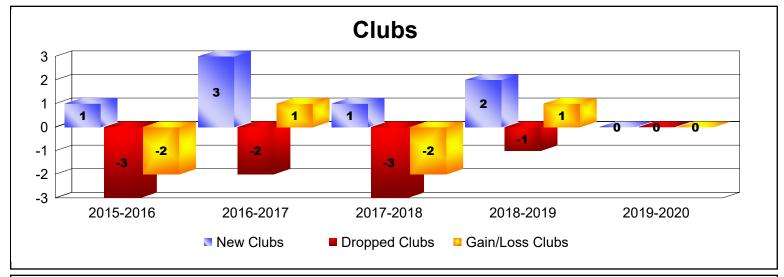
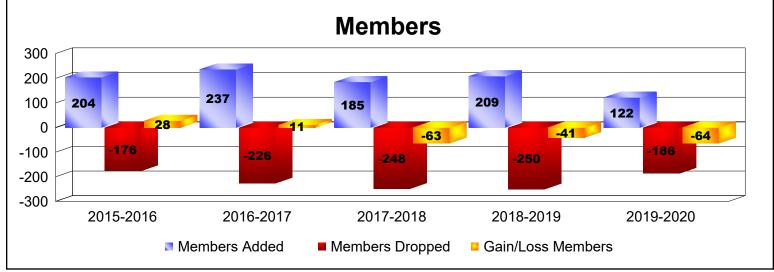
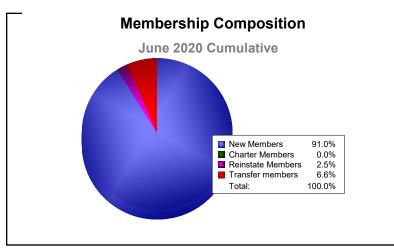
District 2 T2

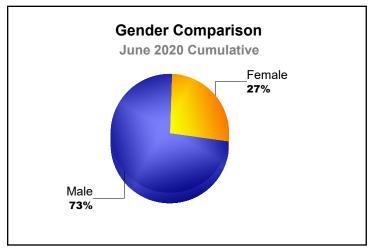
As of June 2020 Cumulative

Year	New Clubs	Dropped Clubs	Gain/ Loss Clubs	New Members	Charter Members	Reinstate Members	Transfer Members	Total Member Added	Total Members Dropped	Gain/ Loss Members
2015-2016	1	-3	-2	170	22	3	9	204	-176	28
2016-2017	3	-2	1	142	78	6	11	237	-226	11
2017-2018	1	-3	-2	147	27	4	7	185	-248	-63
2018-2019	2	-1	1	143	54	1	11	209	-250	-41
2019-2020	0	0	0	111	0	3	8	122	-186	-64
Average	1	-2	0	143	36	3	9	191	-217	-26









MBR0065 Page 1 of 1 7/7/2020 3:39:11AM